TERRACE Floor Let TERRACE Plant Let 20nd Plant Let B4nd Ploor Lvt 24nd Plear Lat Westing 23nd Phoer Ltd. 23nd Floor Let Ethel Floor Lvt. 7 (K-4000) Stet Floor Let 20th Floor Lift 1985 Pleas Let 1999 Pleer Lift 10th Place Let. 7 (strikes) 10th Plear List 17th Floor Let 17th Floor Ltd 18th Plear Lef 10th Phone Let 19th Place Lvt 14th Ploor Lvi 13th Floor Lvt 11th Plear Let 19th Flow Lvl (V-55% 19th Floor Lvil 10th Phoor Lvt 9th Floor Lvi 24-2798 9th Floor Let Otto Placer Livi Oth Floor Lvil Pile Place Let Till Floor Lui 9th Floor Lvi W-18130 9th Floor Let Still Placer Lyt. fen Plear Lei ovursiest 4th Floor Lvi (WASSIS) 485 Floor Lvil Brill Floor Lvi 2nd Floor Let 2nd Piecer Lat. Tet Place Let 7 OL-9401 fat Finer Let Y LVC-400 RADING PLANTILIA. TUKNIN 1 ELEVATION - 1 2 SECTION - AA

Rajesh Dutt JD(HQ) PROJECT TITLE Approval of Building Plan of Affordable Group Housing colony measuring 5.9125 acres (License no. \_\_\_\_ dated \_\_\_ Revenue Estate of village Naurangpur, Sector 79, Gurgaon. Being developed by Signature Global (india) Pvt. Ltd. MEP CONSULTANTS KRIM ENGINEERING SERVICES PRIVATE LIMITED

B-140. FREEDOM FIGHTERS' ENCLAVE
NEB SAVAL IGNOU ROAD. NEW DELHI 1100KII INDIA
PHONE: +91-11-4103 7266; +91-11-4103 7286; +91-11-4103 7231
E-MAX: 3rtratra@grad.com. trai@fr/trans.com

STRUCTURE CONSULTANTS

Website: - www.optimumdesign.in

KEY PLAN :-

An ISO 9001: 2008 Certified Co. B-24, SECTOR-67, NOIDA-201301 Phone: -70423333007, 7042333301 Email: - info@optimumdesign.in

ARCHITECT'S SIGNATURE OWNER'S SIGNATURE

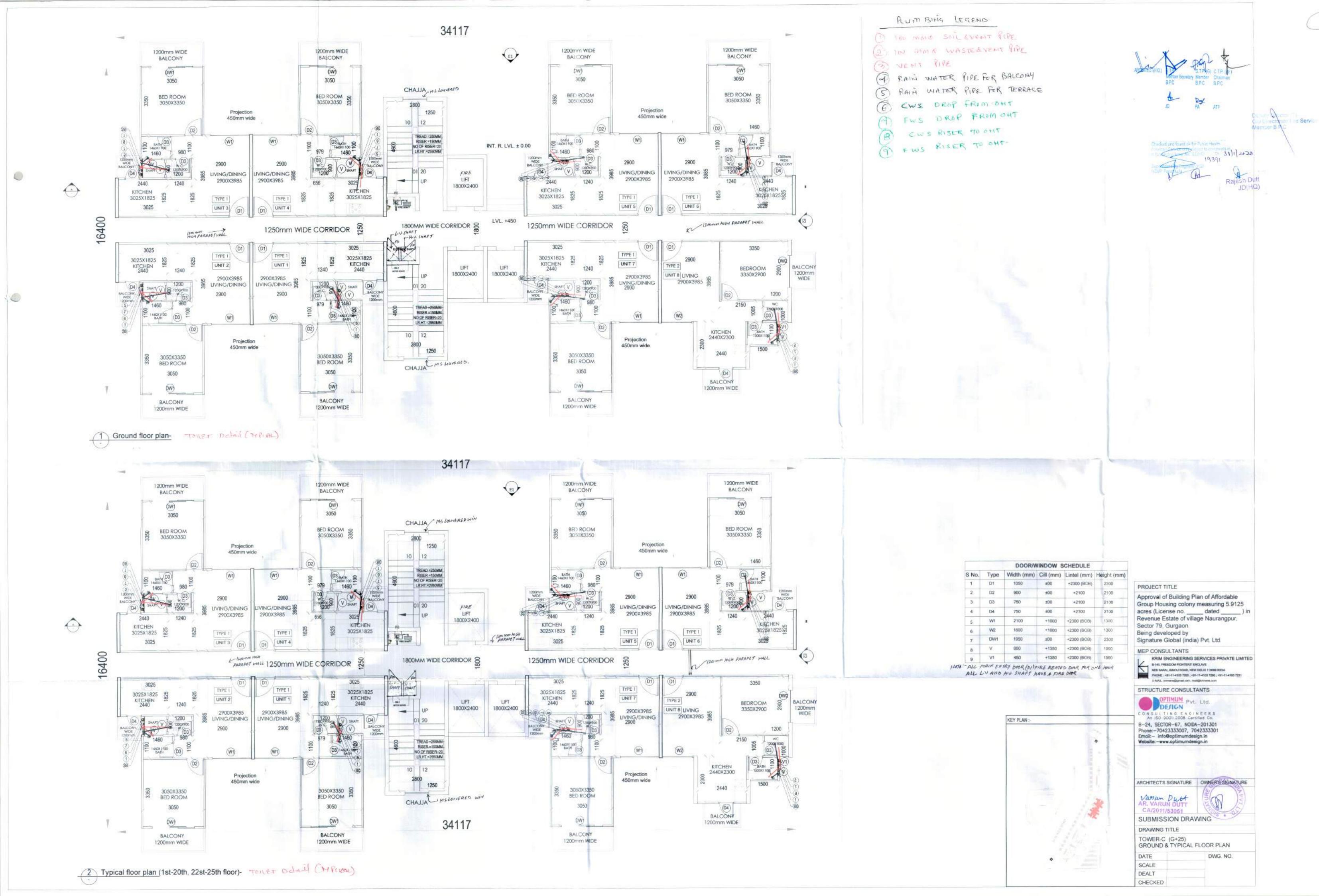
A/2011/53051

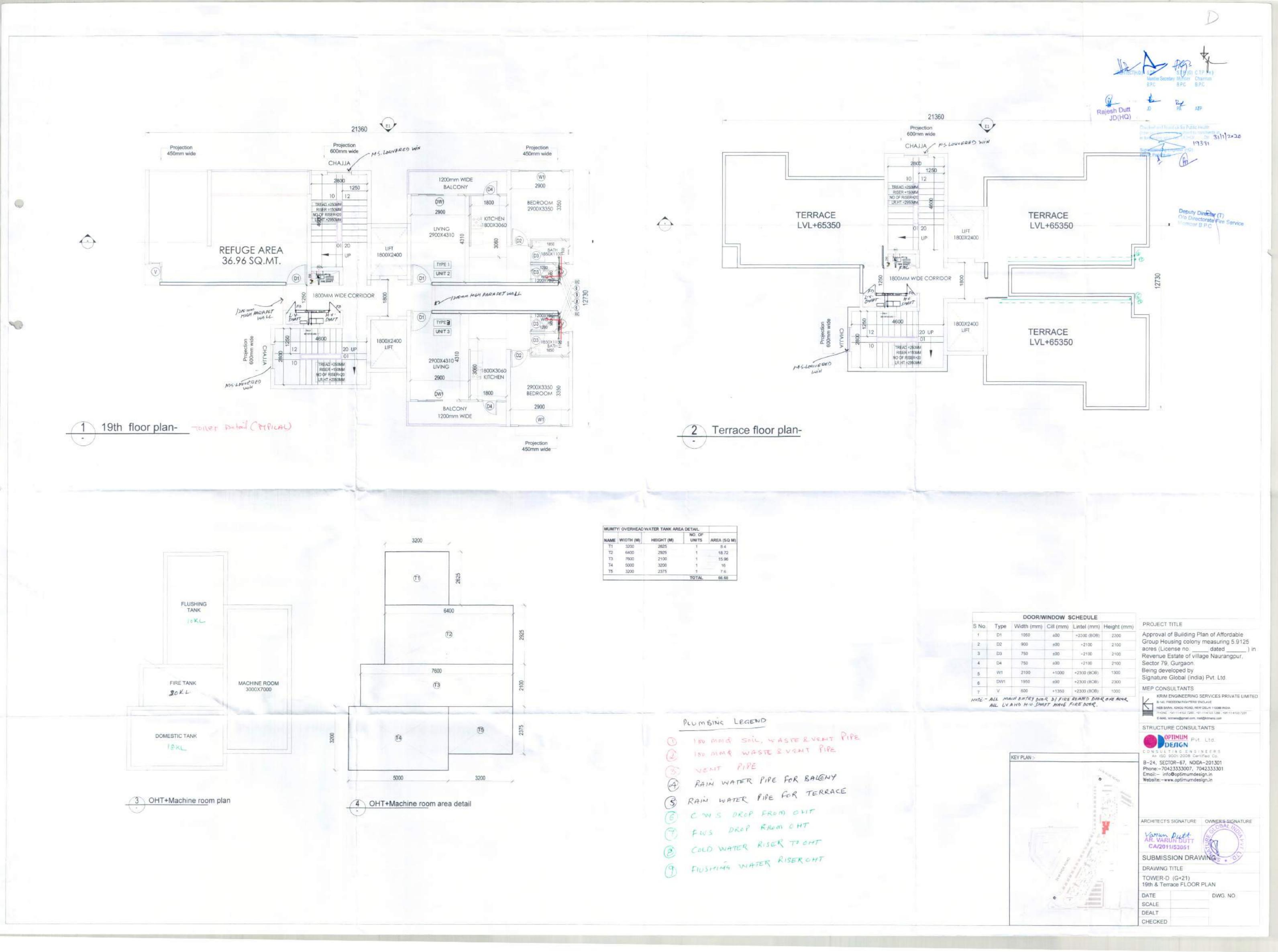
SCALE DEALT CHECKED


SUBMISSION DRAWING DRAWING TITLE

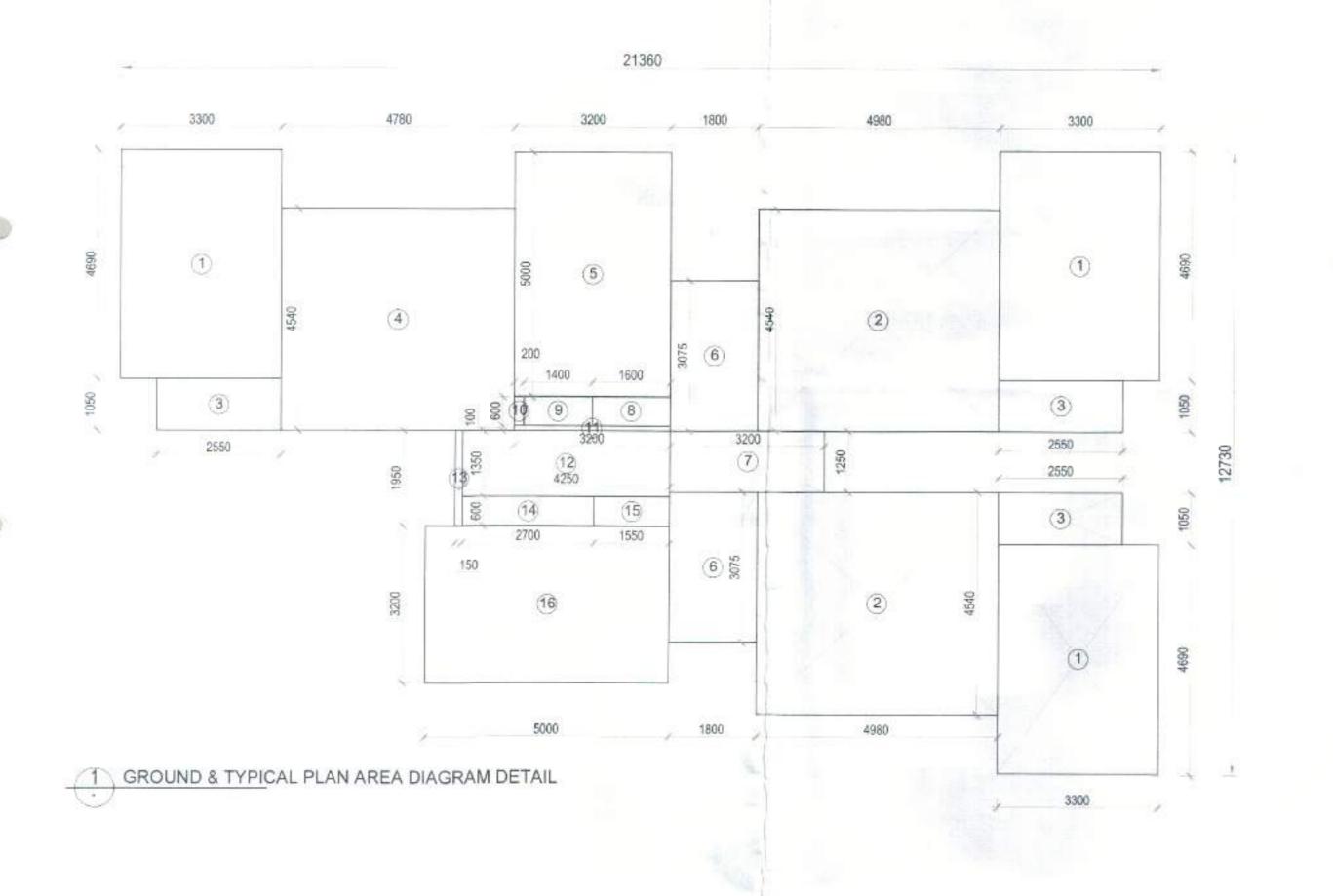
TOWER-C (G+25) **ELEVATION & SECTION** 

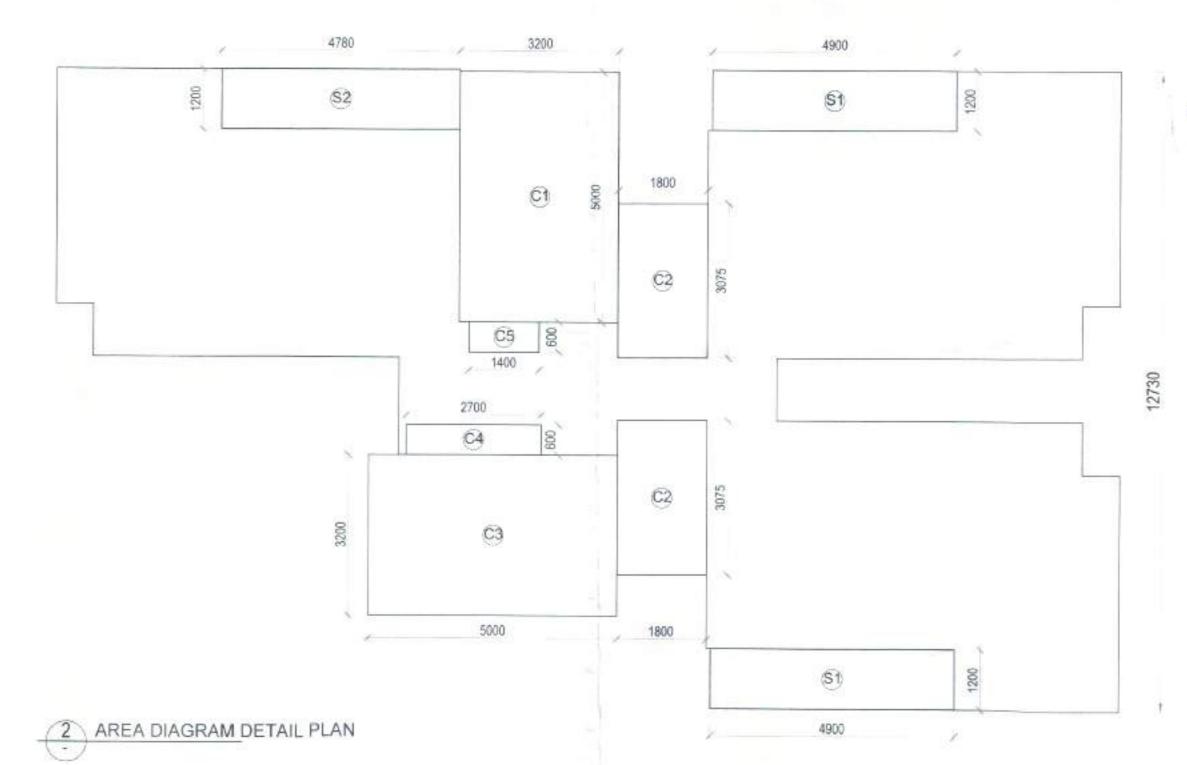
DWG. NO.

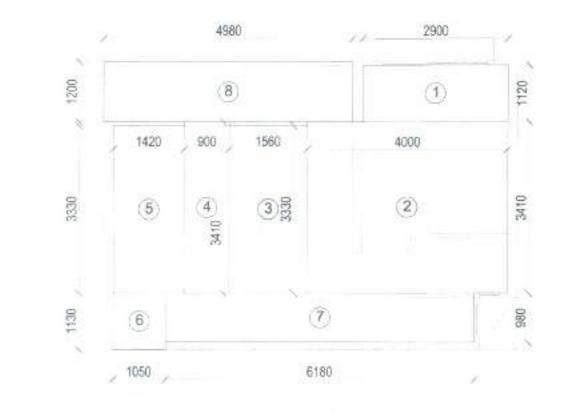












Carpet area detail- type-3

1	2900	×	1120	x	1	-	3.248	Sqm.
2	4000	X	3410	K	1	-	13.640	Sqm.
1	1560	×	3330	×	1	-	5.195	Sqm.
ı.	900	x	3410	x	1	=	3.069	5qm.
;	1420	×	3330	x	1	=	4.729	Sqm.
5	1050	×	1130	x	1	=	1.187	5qm.
1	6180	X	980	×	1	=	6.056	Sqm.
		4	TOTAL	AR	EA	-	37.123	5qm.
1	4980	×	1200	×	1	40	5.976	Sqm.
7	OTALE	A	CONY	AR	ŒΑ	=	5.976	Sqm.

		AREA DETAIL	L	
TYPICA	L FLOOR AF	REA DETAIL		
NAME	WIDTH (MM)	HEIGHT (MM)	NO, OF UNITS	AREA (SQ M
1	3300	4690	3	46.431
2	4980	4540	2	45.218
3	2550	1050	3	8,033
.4	4780	4540	1	21:701
5	3200	5000	1	16.000
6	1800	3075	2	11.070
7	3200	1250	1	4.000
8	1600	600	331	0.960
9	1400	600	-1	0.840
10	200	600	.1	0,120
11	3200	100	1	0.320
12	4250	1350	1	5.738
13	150	1950	1	0.293
14	2700	600	1	1.620
15	1550	600	1	0.930
16	5000	3200	1	16,000
			TOTAL	179.273

NAME	(MM)	HEIGHT (MM)	NO OF UNITS	AREA (SQ M
Si	4900	1200	2	11.78
52	4780	1200.	1	5.736
				0
			TOTAL SIT-OUT	17,496
TYPICA	L COVERAG	E AT TYPICAL FLO	OOR	
	TOTAL FLOO	R AREA+TOTAL S	IT-OUT AREA	196.769

FAR DETAIL	FLOOR AREA (SQ M)	NO. OF UNITS ON FLOOR	NO. OF FLOORS	TOTAL NO. OF UNITS	TOTAL AREA
GROUND FLOOR	179.2731	2	1	2	179.2731
TYPICAL FLOOR	133.7431	- 3	20	60	2674.8620
REFUGE FLOOR (19st Floor)	129.8431	2	1	2	129.8431
NET FAR AREA OF ONE BLOCK					2983.9782
TOTAL NO. OF UNITS IN ONE BLOCK				64	
TOTAL GROUND COVERAGE				1	196,769

LESS AREA 1 DETAIL (SHAFTS)

3075

3200

600

LESS AREA 3 DETAIL (REFUGE AREA- FREE OF FAR)

3200 C2 1800

1400

No. of units on refuge floor No. of units on floor above

Total no, of occupants @ 5 per unit Area @ 0.3 sqmt per person

TOTAL FREE OF FAR REFUGE AREA

GROUND FLOOR AREA-LESS AREA 1

FAR ON TYPICAL FLOOR-LESS AREA 3 =

Additional area for wheelchair

FAR AREA ON GROUND FLOOR GROUND FLOOR AREA

FAR AREA ON TYPICAL FLOOR

FAR AREA ON REFUGE FLOOR

C3 5000

C4 2700

Total no. of units

UNITS AREA (SQ M)

TOTAL

11.07

1.62

0.84

0.9

3.9

133.743

= 179,273

	Carpet		Of Dwelling Units "TOV	WER D"
5.N.	Floor	No. 0	Of Units Of Type	No. of units/floor
1	Ground	2		2
2	1st Floor	3		3
3	2nd Floor	3		3
4	3rd Floor	3		3
5	4th Floor	3		3
6	5th Floor	3		3
7	6th Floor	3		3
8	7th Floor	3		3
9	8th Floor	3		3
10	9th Floor	3		3
11	10th Floor	3		3
12	11th Floor	3		3.
13	12th Floor	3		3
14	13th Floor	3		3
15	14th Floor	3		3
16	15th Floor	3		3
17	16th Floor	3		3
18	17th Floor	3		3
19	18th Floor	.3		3
20	19th Floor	2		2
21	20th Floor	3		3
22	21th Floor	3		3
	TOTAL	64		64
	Carpet Area (sqm.)	37,123		
	Carpet Area of each Type	2375.9		
	TOTALC	ARPET AREA	OF TOWER D (sqm.)	2,375.89
	Balcony area	5.976		
1	otal Balcony			
	TOTAL BAL	CONY AREA	A OF TOWER D (sqm)	382.46

PROJECT TITLE

Approval of Building Plan of Affordable Group Housing colony measuring 5.9125 acres (License no. \_\_\_\_\_ dated \_\_\_\_\_) in Revenue Estate of village Naurangpur. Sector 79, Gurgaon Being developed by Signature Global (india) Pvt. Ltd.

MEP CONSULTANTS

KRIM ENGINEERING SERVICES PRIVATE LIMITED KRIM ENGINEERING SERVICES PRIVATE LIMIT
B 140, FREEDOW FIGHTERS ENCLAVE
NES SARAL IGNOU ROAD, NEW DOLH: 1100H HIDM
PHOME: 191-11-4102 1285 ; 191-11-4102 7201 F.MM. Interaggrafium mat@ninene.sen

STRUCTURE CONSULTANTS

OPTIMUM PVt. Ltd. CONSULTING ENGINEERS An ISO 9001: 2008 Certifled Co.

B-24, SECTOR-67, NOIDA-201301 Phone:-704233333007, 70423333301 Email:- info@optimumdesign.in Website:-www.optimumdesign.in

ARCHITECT'S SIGNATURE OWNER'S SIGNATURE AR. VARUN DUTT CA/2011/53051

SUBMISSION DRAWING

DRAWING TITLE TOWER-D (G+21) AREA DIAGRAM & DETAILS


DATE DWG NO. SCALE DEALT CHECKED

KEY PLAN :-









PROJECT TITLE

Approval of Building Plan of Affordable Group Housing colony measuring 5.9125 acres (License no. \_\_\_\_\_ dated \_\_\_\_\_) in Revenue Estate of village Naurangpur, Sector 79, Gurgaon. Being developed by

MEP CONSULTANTS

KEY PLAN -

KRIM ENGINEERING SERVICES PRIVATE LIMITED RAIM ENGINEERING SERVICES PRIVA 8-141 FREEDOW FIGHTERS ENCLAVE NEB SARAL IGNOU BOAD NEW DELHI 11006S INDIA PHONE: +91-71-4103 7265 ; +91-11-4133 7298 ; +91-71-4103 7201 E-MAIL intrees@great.com mult@kresses.com

Signature Global (india) Pvt. Ltd.

STRUCTURE CONSULTANTS

CONSULTING ENGINEERS B-24, SECTOR-67, NOIDA-201301 Phone:-70423333007, 7042333301 Email: - into@optimumdesign.in Website, -www.optimumdesign.in

ARCHITECT'S SIGNATURE OWNER'S SIGNATURE

AR. VARUN BUT

CA/2011/53051 SUBMISSION DRAWING

DRAWING TITLE TOWER-D (G+21)

CHECKED

**ELEVATION & SECTION** DWG NO SCALE DEALT

**ELEVATION-1** 

MUMTY Lvi

TERRACE Floor Lvi

21th Floor Let DVL+GR00

20th Floor Lvi

19th Floor Lyl

18th Floor Lvi

17th Floor Let (VL+5080)

16th Floor Lvi 1VL-43650

15th Floor Lvl

14th Floor LvI 19(44)750

13th Floor Lvt

12th Floor Lvl

10th Floor LvI (AL+2999)

9th Floor Lvt

Oth Floor Lvi

7th Floor Lvt

Sth Floor Lvi LvL+18150

5th Floor Lvt

4th Floar Lvl

3rd Floor Lvl

2nd Floor LvI IVL+6350

1st Floor Lvi

BUILDING PLINTH LYL.

EXTENDED ROAD LVL.

Y EVEHOUT

▼ LVL+450

SECTION - A



